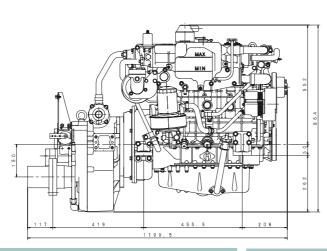
UN4JB1TCK



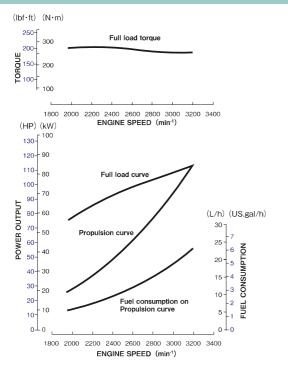
ISUZU MOTORS ENGINE SALES INC.

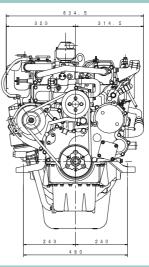
UM4JB1TCX

DIMENSIONS (mm)



PERFORMANCE CURVES






ENGINE SPECIFICATIONS

Configuration			4-cylinder, vertical in-line, 4-cycle deisel engine
Bore x Stroke m		mm (in)	93 × 102 (3.66 × 4.02)
Displacement Lit. (cid)			2.771 (169)
Rated output	kW(PS)/min ⁻¹	Medium duty	81 (110) / 3100
		Light duty	85 (115) / 3200
Application			Commercial use
Governor type			Mechanical
Combustion type			Direct injection
Aspiration			Turbo chargered / Intercooler
Engine weight	kg (lb)	Engine	298 (657)
		with MGN35A-5	453 (998)
Fuel used			Diesel fuel
Starter V-kW			24 - 3.2
Alternator V-A			24 - 30
Lubrication method			Full flow pressure circulation
Cooling method			Freshwater, full flow pressure circulation (Seawater, indirect)
Heat exchanger (seawater circulation)			Multi-tube type (freshwater→seawater)
Intercooler			Multi-tube type (seawater circulation)
Rotation direction		Crankshaft	Right (clockwise) viewed from front of engine
		Propeller shaft	Right (clockwise) viewed from stern
Idling speed min-1			500~550
Marine gear	Mar	ine Gear Model	MGN35A-5
		Clutch type	Wet, Multi-plate hydraulic type
		Reverse type	Constant-mesh type gear
		Reduction ratio	2.56, 3.05, 3.45

Specifications subject to change without notice



 \odot 2018 ISUZU MOTORS ENGINE SALES INC. All right reserved.

ACCESSORIES

Bilge pump

Control head

Instrument panel

- Standard.....
- Installation kit
- Battery relay
- Extension harness (3m) Seawater pump impeller *
- \cdot Tool kit \cdot Owner's manual

* spare parts

- Option.....
- Extension harness (3m) Kingston valve · Control cable (4m,6m,10m,12m)
- · Stop cable (4m,6m,8m)

ISUZU MOTORS ENGINE SALES INC.